

DDI CONGRATULATIONS CLASS OF

2024!







IT'S TIME TO GET EXCITED ABOUT SENIOR PICTURES!



CLASS OF 2024 Glynn Academy

BPI Photography will be at your school for senior pictures:

July 24, 25, 26, 2023

- You will receive your appointment time in the mail approx. 2 weeks before we are scheduled to be at your school.
- If you do not receive one a week prior to the dates we will be at your school please call our office at 866-363-6936.
- BPI will only have our entire studio set up at these summer sessions. So, if you
 can't make it to your summer session be sure to book at our studio ASAP as we do
 fill up.

ALL SENIORS MUST HAVE THEIR PICTURE TAKEN WITH BPI TO BE IN THE YEARBOOK!



WHAT DO I NEED FOR MY YEARBOOK SESSION?



\$25 sitting fee. Checks made out to BPI Photography. This only gets your portrait in the yearbook. You must order any prints.

BOYS need to bring a white t-shirt to go under the tux shirt





GIRLS need to bring a tank top/tube top to wear under the formal drape





bpi how to plan for your senior session

- BPI schedules the initial appointment for you at your school.
 - You will receive a post card in the mail with the date and time of your session.
- The mandatory sitting fee is \$25. Make checks out to BPI Photography. This pays for your portrait to be in the yearbook. If you want to order any of your pictures, you may do so when you see your proofs.
- If you decide to visit us in studio instead, you can schedule an appointment on our website, bpiphotography.net -payment is due at the time of booking
- Bring your favorite outfits, accessories, instruments, hobbies, equipment, animals, and anything else that defines you! If your school allows it, we will photograph it!

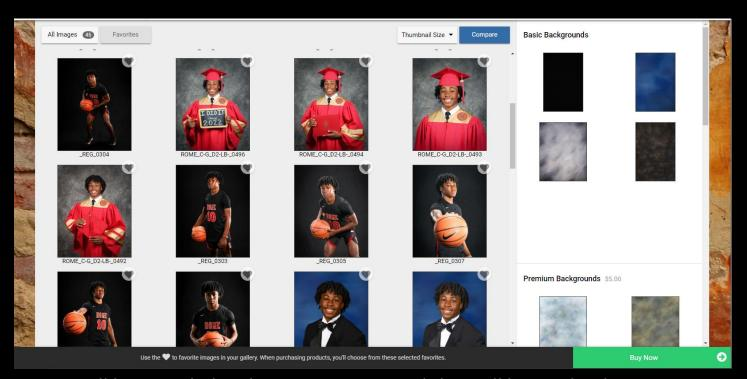


VIEWING YOUR

PROOFS

Approximately <u>3</u> Weeks After your Session:

You will receive an email that allows you to digitally view your proofs!



You will be provided with a unique password that will be used to log into our website to view your gallery, choose your yearbook pose, and order prints! Be sure at check in we have the right e-mail and cell phone number on file for you so your proofs get to you.



TIP FOR A SUCCESSFUL SENIOR SESSION

Haircut: We recommend at least a week to 2 weeks before in case it needs to grow in.

Manicure: Your fingers will show up in pictures make sure you don't have chipped nail polish or missing nails.

Facial Hair/eyebrows: Trim and clean it up!

<u>Makeup:</u> A natural look is best. Remember we use flash photography so bring a little powder to get rid of any shine you may have.

<u>Lipstick:</u> Be sure to check your teeth before getting your picture taken.

Eyelashes: False eyelashes can be great, but the bigger they are the smaller your eyes look. If you do wear false lashes, make sure they are on and not popping off during your pictures.



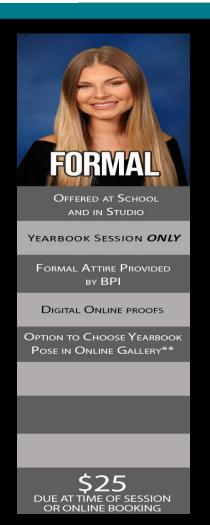








SESSIONS OFFERED AT YOUR SCHOOL & IN STUDIO









** Yearbook portrait selection must be made prior to Yearbook selection deadline or staff will choose the photo for you. This must be the formal tux or drape image. Schools reserve the rights to edit or in some cases choose images for students.



WE BRING OUR STUDIO TO YOUR SCHOOL!



















VISIT US IN STUDIO FOR A PERSONALIZED EXPERIENCE














ENVIRONMENTAL SCENE

INCLUDED IN OUR ELITE AND VIP SESSION

Add-On to a Formal, Legacy or Premier for











FOLLOW, SHARE, & TAG US!



@bpiphoto



/bpiphotography







@bpiphotographyinc